Global Research Journal of Geography: ISSN-2360-8005, Vol. 5(2): pp 090-100, March, 2019. Copyright © 2019, Spring Journals.

Full Length Research

Nano Titanium from Ilmenite Ore

IA. Ibrahim¹, T.A. Elbarbary², N. Abdelaty³, A.T. Kandil⁴, H.K. Farhan⁵

¹Ore Technology Dept. Central Metallurgical Research and Development Institute (CMRDI) Cairo, Egypt ²Ore Technology Dept. Central Metallurgical Research and Development Institute (CMRDI) Cairo, Egypt ³Chemistry Dept. Faculty of Science Helwan University

⁴Chemistry Dept. Faculty of Science Helwan Univesity ⁵Chemistry Dept. Faculty of Science Helwan Univesity

Corresponding Author Email: <u>Tarekmmm2012@yahoo.com</u>

Accepted 18th March, 2019

The current research objected to evaluate the leaching of Abu Ghalaga ilmenite ore by hydrochloric acid and simultaneous reduction by iron powder method to dissolve its titanium and iron contents. Iron content in the produced liquor is separated by solvent extraction using TBP as a solvent. Parameters influence the potentiality of the leaching process were carefully screened including the acid concentration, solid/liquid ratio which controls the ilmenite/acid molar ratio, temperature, time and grain size. The optimum conditions that maximize the leaching found as 30% HCl acid with a solid/liquid ratio of 1/30 at 80°C for 4 h using ore ground to -350 mesh size. Simultaneously, all parameters influenced the solvent extraction and stripping of iron content from the obtained liquor were evaluated. Results appears that, the most value extraction was by solvent/solution 1/1 and shaking at 240 RPM duration 45 minutes and temperature at 30 °C where as best striping of iron at H₂O/solvent 2/1. At optimum conditions produce nanotitanium and study the microbian effects and take its photo.

Keywords: Ilmenite ore, HCI Leaching, Solvent extraction of Titanium

91. INTRODUCTION

A diversity of titanium holdin on minerals occurs in nature where ilmenite (FeO·TiO₂ or TiFeO₃), rutile (TiO₂) and leucoxene (Fe₂O₃·nTiO₂) are the major ones. Ilmenite, containing 40–65%. Titanium dioxide mentioned to be about 91% of the world's demand for titanium minerals. In 2010, the world's ilmenite production arrived about 5.8 million metric tons [1]. Titanium dioxide is used in painting inks, ceramics, papers, paints industries, pigments, in heterogeneous catalysis as a photo catalyst, in solar cells for production of hydrogen and electric energy, as a gas sensor, as a, as an optical coating, in electric devices, welding-rod coatings, corrosion- protective coatings and in other areas of chemical industry [2].

In Egypt, ilmenite found in two main locations; namely, a massive-type interlayer with gabbroic rock at Abu Ghalga region in Eastern Desert and a placer type included in the black sands and deposits at the and Damietta [3]. The ilmenite concentrate of both types is Mediterranean Beach especially at Rosetta [2] Abu Ghalaga is a massive ore composed of ilmenite, mineralogical different. According to magnetite, hematite, rutile, goethite and anatase representing about 70%, while the balance is mainly silica. The Rosetta ilmenite concentrate is more complicated due to the presence of titano-magnetite. Hydrometallurgical processing of ilmenite ores with hydrochloric acid was studied by several researchers using i) direct leaching ii) leaching in the presence of oxidizing agent iii) leaching in the presence of reducing agent such as iron powder [3] and iv) leaching after pre-oxidation of the concentrate at high temperature [3-9]

The supplement of $MgCl_2$ was mentioned as best effective for direct leaching of ilmenite ores with HCI [8-10]. many flow sheets have been proposed to incorporate solvent extraction (SX) method to purify and concentrate the titanium in leach solutions [10].

So, in the current research, we suposes a method for the production of synthetic rutile based basically on leaching of ilmenite ore with hydrochloric acid in presence of metallic iron as a reducing agent. The iron metal supplement as a pure powder. The iron and titanium contents in the ore will be continuously dissolved then separated by solvent extraction this method is presented advantageous compared with the other mentioned processes. All parameters influence the potentiality of the leaching process such as the acid concentration, solid/liquid, temperature, reaction time and ilmenite grain size have been studied and the optimum conditions at which maximum dissolution of titanium would be obtained. Simultaneously, all parameters affecting solvent extraction of iron content from titanium chloride in hydrochloric acid media using TPB as a solvent were evaluated during this work.

II. EXPERIMENTAL

A. Materials

Ilmenite Ore: the ilmenite applied in this work is a natural placer mineral came from Abu Ghalaga region in the Eastern Desert in Egypt. Bulk chemical composition of the ilmenite ore in this study was determined using X –ray fluorescence analysis using Pnalytical Axios advanced XRF and is given in Table 1.

Compoun d	Weight,%	Compound	Weight,%
TiO ₂	30.523	Cr ₂ O ₃	0.09
Fe ₂ O ₃	55.37	MnO	0.24
SiO ₂	7.14	Co ₃ O ₄	0.107
MgO	1.53	NiO	0.093
AI_2O_3	2.73	CuO	0.087
Na₂O	0.40	ZnO	0.037
P_2O_5	0.147	SrO	0.015
SO3	0.40	ZrO ₂	0.074
K ₂ O	0.04	Nb_2O_5	0.013
CaO	0.87	CI	0.052

Table 1: Chemical Composition of Ilmenite Sample

One kilo of ilmenite ore from Abu Ghalaga region was thoroughly mixed and a representative sample of about 500 g was crushed and ground and used to conduct this work.

Leachant: Pure hydrochloric acid from Fisher Scientific was used. The acid concentration and density were 32% and 1.16 g/ml, respectively.

Reducing agent: Pure iron powder from Aldrich Co. was used. *Organic solvent*: The extractant tri-n-butyl phosphate from Xilong Chemical Co, Ltd was used without purification.

B. Procedure:

Acid leaching of ilmenite ore was carried out using a 250cm³ glass reactor provided with mechanical agitator (K –EUROSTAR DIGITAL IKA-WERKE). The desired volume of hydrochloric acid of the required concentration was poured in the reactor and the required weight of ilmenite ore was added, the reactor was heated to the desired temperature using a thermostatically controlled glycerol/water (GFL-1083) bath and after a certain time a weighed amount of iron powder was added to the reaction medium. After the elapse of the reaction period, the slurry

092. Glob. Res. J. Geo.

was filtered. Titanium was determined spectrophotometrically by hydrogen peroxide method at 410 nm (Jeffery et al., 1979) using lab spectrum USA spectrophotometer model: 1102 S.N 102100700. The interfering effect of iron can be removed by phosphoric acid. Iron determined by direct titration with EDTA using salicylic acid as indicator [2].

Solvent extraction experiments were performed in conical flasks by mechanically shaking, and then phase disengagement was conducted in separating funnels. After phase disengagement within 2 min, the concentrations of iron in both organic and aqueous phases were determined. Also, the concentration of Ti in aqueous phase was determined spectophotometry while the concentration in organic phase was obtained from mass balance. The loaded organic phase and stripping reagent (Distilled Water) were mixed in conical flasks by mechanically shaking, and then phase disengagement was conducted in separating funnels.

C. Test Microorganisms

Microbial test strains included *Staphylococcus aureus* (ATCC-29213), *Escherichia coli* (ATCC-25922), *Pseudomonas aeruginosa* (ATCC-27953), *Proteus mirabilis* (ATCC 9240), *Enterococcus faecalis* (ATCC 29212) *klebsiella pneumoniae* (ATCC-13883), *Bacillus subtilis* (ATCC 6633), *Bacillus cereus* (ATCC 6629), *Shigellaflexneri* (ATCC 12022), *Salmonella typhimurium* (ATCC 14028).

D. Agar Diffusion Method

Each 20 ml nutrient agarmedium was seeded with 100 µl of the previously mentioned cellular suspension. The wells were cut using sterile cork borer of 9 mm diameter and 100 µl of nano-iron, nano-Titanum, nanosilver and chitin is used for the assay of the antimicrobial activity againsteach test strain. The results were recorded after incubation at 37 °C for 24 h[11].

E. Nano titanium

At the optimum condition of the study we take the produced aqueous phase and add ammonium hydroxide and adjust pH at 7 to precipitate titanium dioxide then add ascorbic acid and make drying to obtain the nano titanium.

III. RESULTS AND DISSCUSSION

A. Dissolution (Leaching) Step:

A.1. Effect of mesh size:

To evaluate the influence of grain size upon ilmenite dissolution, six experiments were performed at different mesh size ranging from +100 meshe to -350 mesh using solid/liquid ratio 1/30, acid concentration 20% at 80 °C for 4 h and RPM 400 where 0.5 g of iron powder was added after 25 minutes from the start of the reaction. The results are written in Table 2. Reveal that, the dissolution efficiency of ilment maximized as the particle size decreased. This finding is in agreement with [12] which found that, particle size influences the rate of ilmenite dissolution. This may be due to increasing ore fineness, increase of specific surface area and changes and / or disorder in the crystalline structure [2]. The optimum size was found to be – 350 mesh at which 40.9% and 67.5 % of titanium and iron content, respectively, can be dissolved from ilmenite.

Component, %	Fe ₂ O ₃ , %	TiO ₂ , %
Grain Size, mesh		
-100	42.3	27.3
-100+150	44.9	28.9
-150+200	45.8	29.4
-200+270	48.5	30.4
-270+350	54	31.8
-350	67.5	40.9

Table 2: The Effect of Grain Size on Illmenite dissolution

A.2. Effect of solid / liquid ratio:

Working with 20% HCl at 80 °C for 4 h and -350 mesh ilmenite ore the effect of solid / liquid ratio was studied in the range of solid to liquid ratio from 1/10 to 1/30. The obtained results are Tabulated in Table 3. The results indicate that, the dissolution of titanium is strongly rely on the ratio of ilmenite to acid. At low ilmenite /acid 1/10 which equivalent to 20 g ilmenite dissolved in 200 ml HCl there is low dissolution of both titanium and iron, by increasing ilmenite /acid ratio up to 1/30 which equivalent to 6.6 gm ilmenite to 200 ml HCl dissolution of both titanium and iron increase reaching to 40.9% and 67.5% for titanium and iron, respectively ,due to decreasing the pulp density of the solution and increasing the available free acid leading to an increase in titanium and iron dissolution and less hydrolysis of titanium [2]. Therefore, the optimum ilmenite to acid ratio is 1/30 g/ml.

Table 3: The Effect of Solid liqu	uid ratio on Illmenite leaching
-----------------------------------	---------------------------------

Component, %	Fe_2O_3 ,	TiO ₂ , %
Solid : liquid	%	
1: 10	30.2	15.5
1:15	38.5	17.8
1:20	49.5	18.8
1:30	67.5	40.9

A .3. Effect of dissolution time:

To evaluate the influence of dissolution time upon ilmenite dissolution, six experiments were performed at different time periods ranging from 30 minute to 5 h by using solid/liquid ratio 1/30, acid concentration 20%, at 80 °C, RPM 400, -350 mesh size and adding 0.5g of iron after 25 minute. The results in Table. 4 indicate that, the dissolution efficiency of titanium increased as the time increased until 4 h, then, there is no pronounced change after 4 h while that of iron has increased. Extending the leaching time above 4 h has a slight adverse effect upon the dissolution of titanium this may be due to hydrolysis effect [2]. Therefore 4 h would represent an optimum time for maximum titanium dissolution.

Component, %	Fe ₂ O ₃ ,	TiO ₂ , %
Time, hr	%	
0.5	10.2	5.7
1	22.7	9.5
2	33.3	16.7
3	48.8	26.2
4	67.5	40.9
5	75.4	40.8
6	82	40.5

Table 4: The Effect of Time on Illmenite leaching

A.4. Effect of temperature

Many dissolution works were done at different temperatures ranging from 40°C to 90°C by using 20% HCl, solid /liquid 1/30, and -350 mesh for 4 h dissolution time. The results in Table 5. Indicate that, the extent of ilmenite dissolution increases significantly with temperature, at 40°C only 1.04% titanium and 22.5% iron dissolve respectively this is due to the low reactivity of ilmenite at this low temperature. The temperature increases dissolution of both titanium and iron increase reaching to 40.9% titanium and 67.5% iron at 80°C but, increasing the temperature up to 90°C decreases titanium dissolution. Titanium dissolution decreases may be due to polymerization and hydrolysis. [2, 11] therefore, temperature plays an important role in the hydrolysis of dissolved Titanium and 80°C would be considered as the optimum temperature.

Component, %	Fe_2O_3 ,	TiO ₂ , %
Temperature, °C	%	
40	22.5	1.04
60	40.3	7.06
80	67.5	40.9
90	78.7	38.8

Table 5: The Effect of Temperature on Illmenite leaching

A. 5. Effect of acid concentration

Several dissolution experiments were performed at different temperatures ranging from 40°C to 90°C by dissolution experiments were performed using concentrations varying from 10% to 32%. The other dissolution parameters were fixed at S/L ratio=1/30 gm/ml; temperature 80 °C; 4 h dissolution time and ilmenite grain size-350mesh. The obtained results are summarized in Table 6, from the obtained results; it is clearly evident that, the dissolution efficiency of TiO₂ and total iron is strongly dependent on the acid concentration. At 32% HCl about 92.5% of titanium and 98.2% of iron are dissolved; but at 20% HCl, iron dissolution is much higher than that of TiO₂. The low dissolution of TiO₂ in 20% HCl is most probably due to hydrolysis and precipitation of TiO₂ would be inhibited at high acidity [2]. Therefore, 32% acid concentration is the optimum acid concentration for ilmenite dissolution.

Table 6: The Effect of Acid concentration on Illmenite leaching

Component, %	Fe_2O_3 ,	TiO ₂ , %
HCI conc., %	%	
10	25.3	4
15	44.9	8.4
20	67.5	40.9
22.5	79.5	68.5
25	83.0	79.1
27	93.4	86.2
32	98.2	92.5

Accordingly, it can be concluded that, leaching of Abu Ghalaga ilmenite using iron powder has proved quite successful for almost dissolution of both titanium and iron. The optimum conditions involve working with HCl concentration of 32%, solid/liquid ratio of 1/30 gm/ml at 80 °C for 4 h, using ore grounded to -350 mesh sizes. At these conditions 92.5% and 98.2% of titanium and iron are dissolved respectively.

B. Solvent Extraction Process:

Based on the previous study, 2 liters of leached chloride liquor that contains total iron (Fe) approximately 14 g/l as chloride and 9.3 g/l TiO_{2 as} chloride were prepared under the predetermined optimum dissolution conditions and used for solvent extraction process.

Solvent extraction study will involve two steps namely, extraction and stripping and in the following part the factors that affect these two steps will be studied.

B.1. Solvent extraction step:

B.1.1. Effect of solvent /solution ratio:

To evaluate the influence of solvent/solution ratio upon extraction of Fe four experiments were performed at different ratio of solvent to the chloride solution ranging from 0.5/1 to 2/1 under constant of other extraction conditions (Time 30 minute, Temp 30° C, RPM 170). The results in Table 7 indicate that, increasing solvent /solution

ratio from 0.5/1 to 1/1 increases extraction of iron in Organic phase from 85.9 %to 93.8 %. By contrast, the extraction of iron merely increased from 93.8% to 95.8% as phase ratio (solvent/solution) varied from 1:1 to 2:1. The distribution coefficient reached maximum value at solvent /solution ratio amounts to 1:1. Higher phase ratio (solvent/solution) means an increase in extracting consumption and large equipment volume. Based on the comprehensive consideration of extraction efficiency and operation cost, the phase ratio (solvent /solution) suitable for iron extraction in this system was determined as 1:1 which is in agree with [13] results.

At this ratio about 95 % of TiO₂ content remains in the aqueous phase (raffinate phase) with only about 6% of its iron content.

Component, %	Fe ₂ O ₃ ,	TiO ₂ , %
Solvent/ aqueous	%	
1 : 0.5	94	14.1
1 :1	95.2	6.2
1.5 : 1	86.9	4.3
2 :1	85.4	4.2

Table 7: The Effect of Solvent/aqueous ratio on Iron Extraction

B.1.2. Effect of agitation speed, RPM:

To evaluate the influence of agitation speed, RPM, upon extraction of Fe four experiments were performed at different RPM values from 60 RPM to 240 RPM under constant of other extraction conditions (Time 30 minute, Temp 30 °C, solvent/solution 1/1) .The results in Table 8 illustrate that extraction efficiency of Fe in organic increases from 62.7% to 97.5% with increasing agitation speed from 60 RPM to 240 RPM. So that, the optimum agitation speed for maximum extraction of Fe in organic phase is at 240 RPM at which only 2.5% of iron content remains in the aqueous phase (raffinate phase) with 95% of its titanium content.

Table 8: The Effect of Agitation on	Iron Extraction
-------------------------------------	-----------------

Component, %	Fe ₂ O ₃ ,	TiO ₂ , %
Agitation, RPM	%	
60	37.3	97
120	95.2	96
180	86.9	95.2
240	85.4	85.4

B.1.3. Effect of temperature:

To determine influence of temperature upon extraction of Fe four experiments were performed at different temperature ranging from 30°C to 60°C under constant of other extraction conditions (Time 30 minute, RPM 240, solvent/solution 1/1).

The results summarized in Table 9 indicate that, as temperature increases the extraction efficiency of Fe in Organic phase increases slowly from 97.5% to 99.6%, indicating that the extraction of iron was endothermic. Higher temperature will cause more volatilization and more TiO₂ extraction reaching 25% at 60 °C; meanwhile, the iron extraction was not significantly increased with temperature. Therefore, room temperature of 30° C was chosen as operation temperature for iron extraction at which 97.5% of iron content with only 6% of its TiO₂ content are extracted with TPB solvent.

Component, %	Fe ₂ O ₃ ,	TiO ₂ , %
Tempaeature, °C	%	
30	94	4.3
40	90	2.3
50	86	0.8
60	75	0.4

Table 9: The Effect of Temperature on Iron Extraction

B.1.3. Effect of time:

To evaluate the influence of time upon extraction of Fe four experiments were performed at different time ranging from 15 minute to 1 h under constant of other extraction conditions (temp 30 °C, RPM 240, solvent /solution 1/1). The results in Table 10 indicate that, as time increase the amount of Fe extracted in organic phase increases until 45 minute then amount of Fe extracted decreases. So that, the optimum time is 45 minute at which the maximum amount of extracted Fe in the organic phase is 99.9% with about 7% of its TiO₂ content. Whereas, about 0.1 % of iron content and 93 % of TiO₂ contents are remain in the raffinate phase.

Table 10: The Effect of Solvent/aqueous ratio on Iron Extraction

Component, %	Fe_2O_3 ,	TiO ₂ , %
Time, minute	%	
15	96	3.5
30	94	2.5
45	93	0.1
60	92	0.7

It can be concluded that, about 99.9% of iron content only with about 7% % of titanium in the Leachant liquor (solution) can be extracted with TBP at solvent/solution 1/1, time 45 minute, RPM 240 and at temp 30° C leaving about 93 % of titanium content with only less than 0.1 % of iron content in the solution (rffinate phase). This solution can be hydrolysed to obtain pure TiO₂ and the organic phase will be directed to stripping step to strip its iron content from TPB solvent to be recycled in the extraction process.

B.2. Stripping of iron from solvent

Fe can be stripped from the organic solvent using water under certain conditions [13]. The factors affect on stripping of Fe from the organic solvent will be studied.

B.2.1. Water/solvent (organic phase) ratio:

To evaluate the influence of water /solvent ratio upon stripping of Fe from loaded solvent six experiments were performed at different ratio of water to the organic phase ranging from 0.5/1 to 3/1 under constant of other stripping conditions (Time 45 minute, Temp 30° C, RPM 240). The results in Table 11 illustrate that, as the ratio of water to solvent increases the amount of Fe stripped in the accuracy phase increases and the activity of the activity increases are the amount of the activity increases are the activity of the activity of

in the aqueous phase increases sharply until 2/1 then slightly increases so the optimum ratio is 2/1 water / solvent at which 85.2 % of iron content with only 22.7 % of titanium content stripped in the solution leaving the rest of contents in the solvent phase (organic phase).

Component, %	Fe ₂ O ₃ ,	TiO ₂ , %
Solvent/ aqueous	%	
1 : 0.5	82.1	98.8
1 :1	78.1	62.9
1.5 : 1	77.6	35.8
2 :1	77.3	14.8
2.5 : 1	78.2	14.3
3 :1	78.7	13.8

Table 11: The Effect of water/solvent ratio on Iron stripping

B.2.2. Temperature:

To evaluate the influence of Temperature upon stripping of Fe from loaded solvent four experiments were performed at different temperature ranging from 30° C to 60° C under constant of other stripping conditions (Time 45 minute, water / solvent ratio 2/1, RPM 240) The results in Table 12 indicate that as temperature increases from 30° C to 60° C the amount of Fe stripped in the aqueous phase decreases from 85.2 % to 73.8 %, i.e the temperature has adverse effect on the stripping of iron therefore, The optimum temperature is at 30° C at which Fe stripped in aqueous phase is 85% with 22.7% of the titanium content.

Table 12: The Effect of Temperature ratio on Iron Extraction

Component, %	Fe_2O_3 ,	TiO ₂ , %
Temperature, °C	%	
30	77.3	14.1
40	79.2	20.9
50	88.5	22.2
60	92.8	26.2

B.2.3. : Effect of Time of Stripping

To evaluate the influence of Time upon stripping of Fe from loaded solvent four experiments were performed at different time ranging from15 minute to 1 hour under constant of other stripping conditions (water/solvent ratio 2/1, Temp. 30°C, RPM 240). The results in Table 13 show that as Time increases the amount of Fe stripped in the aqueous phase increases from 70.4% to 85.2% at 45 minute then decrease to 77.5% after one hour.

The optimum agitation time is 45 minutes at which the maximum amount of Fe (85.2%) is stripped in the aqueous phase with about 22.7% of its titanium content.

Component, %	Fe_2O_3 ,	TiO ₂ , %
Solvent/ aqueous	%	
15	85.6	29.6
30	82.8	23.6
45	77.3	14.8
60	79.7	79.7

 Table 13: The Effect of Time on Iron Extraction

B.2.4. Agitation speed, RPM:

To evaluate the influence of agitation speed upon stripping of Fe from loaded solvent phase four experiments were performed at different RPM ranging from 60 RPM to 240 RPM under constant of other stripping conditions (water / solvent ratio 2/1, Temp. 30 °C, Time 45 minute). The result in Fig 1 show that, as RPM increases from 60 to 240 amount of Fe stripped at aqueous phase increases from 58.4 % to 85.2 %. The optimum agitation speed is at RPM 240 at which Fe stripped is 85.2%.

Concluded that, about 85% of iron content in solvent phase (organic phase) can be stripped, with 22.7% of its titanium content, It can be from loaded TBP solvent phase by using water/solvent ratio 2/1, at 30°C and 240 RPM for 45 agitation time. This stripped solution can be utilized for iron pigments production.

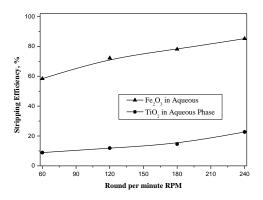


Figure 1: Effect of RPM on stripping of iron and titanium in aqueous phase.

C. Antimicrobian Effects

Study the antimicrobian effect of titanium by using different microbian species to cover the most types of microorganisms and compairing with stablished another ions as chitin and silver all results are tabulated in Table 14.[11].

Type of microorganis m	Nano Titanium	Nanosilver	chitin
S. aureus	-	17	23
E.coli	30	22	22
E.faecalis	27	20	22
P. mirabilis	26	-	-
p. aeruginosae	30	20	27
k.	35	26	_
pneumoniae	00	20	
B.cereus	25	17	24
B.subtilis	26	20	22
S.flexneri	30	26	24
S. typhimurium	24	19	24

Table 13: The results of anti microbiann Effect of nano titanium

D. Scaning electron microscope

Scanning electron microscope for producing titanium illustrated in figure 2 and 3.




Figure 2: SEM image of the prepared decahedral nanoparticles (646.5 nm) of titanium metal




Figure 3: SEM image of the prepared nanoparticles of titanium metal

IV.CONCLUSION

From the study it is easy to produce nano titanium from the produced rutile.

REFERENCES

[1] J. Gambogi, Titanium Mineral Concentrates. US Department of the Interior & US Geological Survey, Mineral Commodity Summaries, 2011: 174–175.

[2] N. El-Hazek, T.A. Lasheen, , R. El-Sheikh, A. Zaki, Salah, Hydrometallurgical criteria for TiO₂ leaching from Rosetta ilmenite by hydrochloric acid. Hydrometallurgy 87 (2007): 45–50.

[3] M.H.H., Mahmoud, A.A., Afifi, I.A., Ibrahim, 2004.Reductive leaching of ilmenite ore in hydrochloric acid for preparation of synthetic rutile. Hydrometallurgy 73 (2004): 99–109.

100. Glob. Res. J. Geo.

[4] W., Duyvesteyn, B., Sabachy, D., Verhulst, V., Edmund, P.G., West-Sells, 2001. Processing titaniferous ore to titanium dioxide pigment, WO Patent 2001/0053 A1.

[5] W. Duyvesteyn, B., Sabachy, V.,Edmund, D.,Verhulst, P.G.,West-Sells, T.M., Spitler, A., Vince, J.R., Burkholder, B.J., Paulus, M., Huls, 2002. "Processing titaniferous ore to titanium dioxide pigment", US Patent 2002/6375923 B1.

[6] E.O., Olanipekun, A kinetic study of the leaching of a Nigerian ilmenite ore by hydrochloric acid. Hydrometallurgy 53 (1999): 1–10.

[7] D. Verhulst, B. Sabacky, T. Spitler, W. Duyvesteyn, The Altair TiO₂ pigment process and its extension into the field of nano materials. CIM Bull. 95 (2002): 89–94.

[8] V.I. Lakshmanan, R. Sridhar,; D.H. Hains, A novel hydrometallurgical process for very high purity TiO₂ production. Proceedings of 17th Industrial Minerals International Congress. Cambrian Printer, Aberystwyth, UK, 2004a. 92–95.

[9] V.I. Lakshmanan, R. Sridhar, M.M. Rishea, D.E. Joseph, R. Laat, Methods for separation of titanium (2004b)

[10] G.H. Jeffery, J. Bassett, J. Mendham, R.C. Denney, 1979. Vogel S.Text book of quantitative chemical analysis. 4thEditon, p.696-697.from ore. U.S. patent 2004/6699446-B2.

[11] Kavanagh. 1972. Analytical microbiology, 2, Academic Press, New York.

[12] P. Jacobus van Dyk, M. Nanne. Vegter a, P. Chris Pistoriusb, Kinetics of ilmenite dissolution in hydrochloric acid. Hydrometallurgy, (2002): 31-36.

[13] G. Zhang, D. Chen, G. Wei, H. Zhao, L. Wang, T. Qi, F. Meng, L. Meng, Extraction of iron (III) from chloride leaching liquor with high acidity using tri-n-butyl phosphate and synergistic extraction combined with methyl isobutyl ketone, Separation and Purification Technology 150 (2015): 132–138.